


## Meeting Agenda

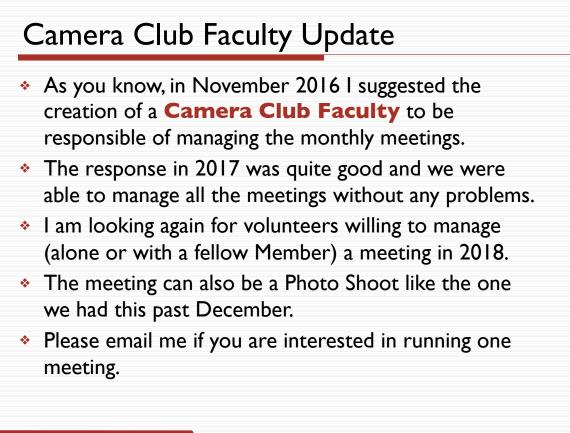
- Welcome
- \* 2009 vs 2018
- HCC Faculty & Meeting Leaders
- Monthly Assignment slideshow
- 2018 Photo Contest
- I0 ways to Improve your Photography in 2018
- Ridgewood photo shoot follow up
- Monthly assignment





HCC Fir	ancial Stateme	ent	
	Balance on 1.1.17	\$231.27	
	Collected in 2017	\$201.11	-
	Spent in 2017	\$243.23	-
	Balance on 1.1.18	\$189.15	-
Hobbyists Camera	Club		





Hobbyists Camera Club

Meeting date	e Meeting Leader
Jan. 10, 2018	Giancarlo Bisone
Feb. 7, 2018	Bert Taylor & Giancarlo Bisone
Mar. 7, 2018	Giancarlo Bisone
Apr. 4, 2018	Tom Heed
May 2, 2018	
Jun. 6, 2018	
Sep. 5, 2018	
Oct. 3, 2018	TBD
Nov. 7, 2017	
Dec. 5, 2017	



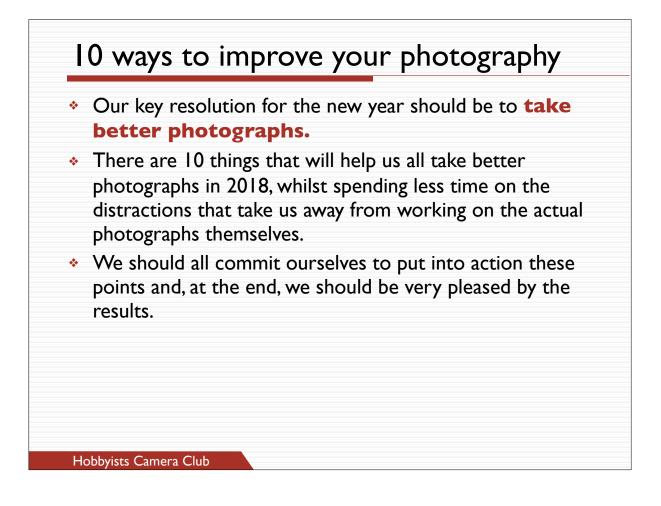






•••	ntest Prizes		1
	Ist place	\$100 B&H gift certificate	
	2 <sup>nd</sup> place	\$50 B&H gift certificate	
	3 <sup>rd</sup> place	\$25 B&H gift certificate	
	Honorable Mention	\$15 Amazon gift certificate	
	Honorable Mention	\$15 Amazon gift certificate	
	<b>U</b> 1	vill be printed (at our expense to Exhibition in November 20	'







#### \* Go out more and take photographs

Just get out and take photos. This is the single biggest thing we can do to improve our photography. Go out more and take photographs is different than go out and take more photographs.

Remember than photography is defined as "The art or practice of taking and processing photographs". Photography is not:

- Spending all your time looking at gear at B&H or Adorama
- Reading endless reviews of cameras, lenses and gear online

## \* Think about composition more than anything else

Composition after all is about the content of a photograph, and surely the most important thing in a photograph is the content.

A photograph needs to be technically correct, but ask yourself this question - which makes a better photograph:

- Great composition?
- Technical correctness?

Look at other people's work. See how other photographers have composed images. This is much more important than all that technical gear stuff.

Hobbyists Camera Club

## 10 ways to improve your photography

#### \* Don't spend forever processing

This can be a really big time consumer and source of frustration. Use one software package and learn it inside out before getting anything else.

Once you know how to use a program work on a style that you can call your own.

Don't make the image processing the main point of your photography.

There comes a point with extensive processing where a photo does not improve, it just becomes different. Learn where the line is between finished work and needless tinkering.



#### \* Practice, practice, practice

Like many other things in life, the more you practice, the better you get.

In photography terms this can relate to pretty much anything. The more you practice the more you:

- Know your gear
- Are able to adapt to changing circumstances
- Know what makes a great composition
- Get the shots you need
- Enjoy taking photographs.

#### The more you practice, the luckier you get

 Don't worry about noise - no one else does Shoot at the lowest ISO you can to give yourself the highest quality image sure. But make sure the ISO is fast enough to allow you to get a sharp photo. This is the point.

If someone looks a a blurry image, they know it is a blurry image. If someone looks at a tack sharp but noisy image the chances are they will not notice the noise.

Who knows about noise? Photographers. Most normal people do not know what noise is, nor do they care.

#### Hobbyists Camera Club

#### 10 ways to improve your photography

# \* Don't compare yourself to other photographers.

If you have just started taking photographs you should not expect to be as good as someone who has being doing the same for years and years.

By all means look at other photographers work, and learn from the images that they have produced. And aim to be better than all those great photographers out there.

But do not be intimidated by other people's great photographs. Do not be frustrated if your photographs are not as good as other people.

#### \* Print your photographs

Stop staring at your monitor/device. Print some photos. Put them on the wall. Enjoy them. Hold physical prints in your hands.

Go on - get some prints done. You don't have to spend a lot of money if you don't want to - get them from anywhere - just get some actual prints that you can look at.

Having a print in your hands will make a difference to how you view your photographs.

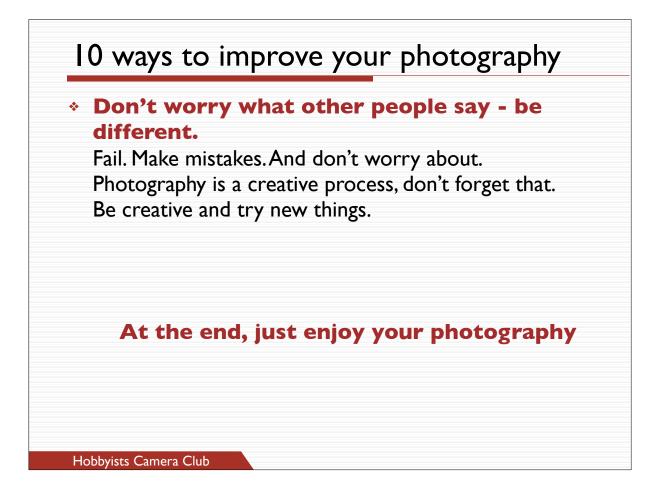
Hobbyists Camera Club

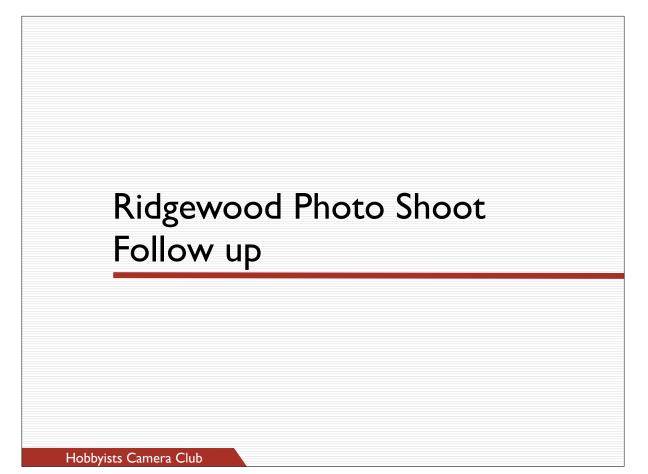
## 10 ways to improve your photography

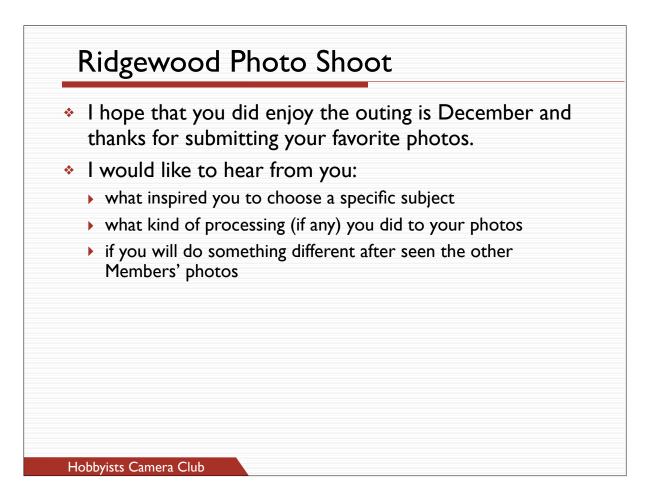
## \* Don't worry about gear, learn everything about what you have. And use it.

The most advanced gear is not what makes a great photograph. Buy the best camera gear you can afford and just buy the accessories that will help you improve your photography.

Remember that something you won't use, won't help you get better photographs.





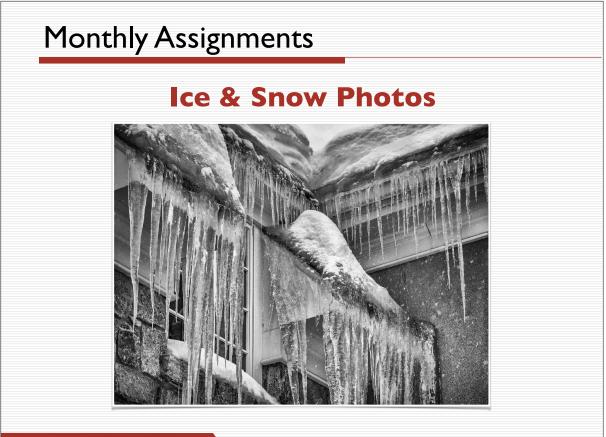






Camera Club S	urvey - Post production Workshop
Name	
Phone #	
Your Favorite C	amera BrandModel
Favorite lens	
Shoot RAW	_JPGother
Post productio	n experience: virgin, novice, struggling, competent, Pro
Post productio	n software most used
	_ Lightroom Photoshop Elements Aperture
Apple Photos_	Other
Questions abo	ut post production





Calen	Calendar		
	Wednesday February 7, 2018 Camera Club Meeting		
Hobbyists Ca	amera Club		

Ε

